

Knowledge Mat - Digital Literacy - Year 1

National Curriculum Links: KS1 Computing

Use technology purposefully to create, organise, store, manipulate and retrieve digital content

I will know

DL1.1 how to input text and images using a simple publishing programs

DL1.2 how to type a simple sentences on the screen, making use of a word bank

DL1.3 how to format my typing in a number of ways (size, colour, font)

DL1.4 the main keys for typing e.g. shift, space bar, full stop

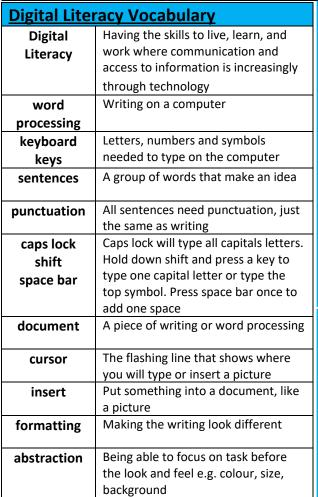
DL1.5 how to type simple sentences using the correct format (Capital letters, space and full stop)


DL1.6 how to make text bold/ italics / text alignment etc.

DL1.7 simple keyboard shortcuts Ctrl + B, I, U to edit my text style

DL1.8 how to move to different places in the text using the arrow keys or mouse

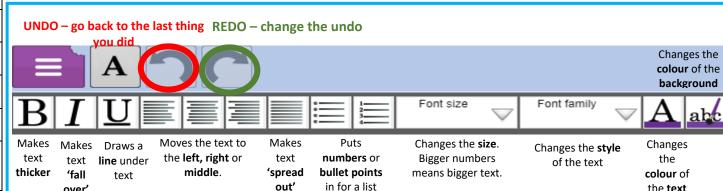
DL1.9 how to use the 'undo' icon to fix a mistake





Main word processing keys - shift, caps lock, full stop and space bar

Enter / Return – sends the cursor to the next line. Also press to choose OK, like when logging in.



Inserting pictures

Click to add clipart.







over'







Use the arrow keys to move around in your text. Keyboard Shortcuts Ctrl + b Bold

Ctrl + i Italic

Ctrl + u Under

the **text**